



- What Type of a Gardener are You?
- Upcycled Planters
- Did You Know? 3.
- The Backyard Talks
- 5. DIY @Home
- Through My Lens
- 7. Careers
- Green Narratives
- Bites & More
- 10. Book Recommendations
- 11. Local Nurseries
- 12. Nature Artwork
- 13. Brain Play
- 14. Spotlight @PIS



'To nurture a Garden is to feed not just the body, but the soul' - Alfred Austin

'If you want to be Happy for a Lifetime, be a Gardener' - Anonymous

The theme for the 2nd volume is In My Backyard. Exploring nature and engaging with green space are now linked with health and well-being benefits. Growing fruits, vegetables and flowers can make us happy and instantly brightens our mood. Scientific research suggests that having flowers and plants around us helps to reduce stress levels and anxiety. Decorating spaces indoors and outdoors with flowers and plants also goes a step further and brings in positive vibrations and attracts prosperity, health and happiness.

The volume 'In My Backyard' has given our students and staff members the opportunity to share and showcase their talents and mini gardens.

Teamwork is the hallmark of PIS Aurangabad. I appreciate the efforts put in by our wonderful team of students, teachers and staff members. I appreciate our parent fraternity for supporting the school in every aspect. I am sure that the positive attitude, hard work, sustained efforts and innovative ideas exhibited by our young children will surely stir the minds of the readers and take them to the fantastic world of sheer joy and pleasure.

Regards, Principal

Editor-in-Chief:

Amanpreet Kaur

Visual & Media In-charge: Jyotsna Deshmukh, Madhuri Joshi

Pratham Pagariya

Navaal Khan Shravni Pande Sharvari Kothalkar Palak Gandhi

Ishita Deshmukh

Creative Designer: Tejish Patel

Student Editor:

Parnavi Supekar

What Type of a Gardener are You?



You already know you're a plant person, but there are different types of gardening enthusiasts on this green Earth. Find out which of these relatable growers you identify with the most.

- If you had to pick JUST
 ONE plant to grow in your
 garden, which would it be?
 - a) rose
 - b) cucumber plant
 - c) money plant
 - Which is your favourite

creepy-crawly in the garden?

- a) butterfly
- b) earthworm
- c) grasshopper

- Which of these Indian plants is your favourite?
 - a) mogra / jasmine
 - b) mint
 - c) tomato
- When is your favourite time in the garden?
 - a) first thing in the morning
 - b) during the rains
 - c) at dusk/night

If you could add one new thing to your garden, what would it be?

Which of the following makes you smile the most?

- a) seeing some flowers have bloomed
- b) seeing that there's a fruit growing
- c) seeing an earthworm and a centipede

Which of these rather special plants would you like to grow?

- a) bird of paradise flower
- b) guava tree
- c) venus fly-trap

A fairy godmother grants you a week's vacation Where would you like to go?

- a) garden
- b) orchards
- c) jungle

Your friends and family describe your garden as:

- a) beautiful
- b) organic
- c) unkempt

When you go to the garden you are first drawn to:

- a) flowers
- b) fruits
- c) trees

Almost finished...

Well done, you're nearly there! One last thing: just complete this sentence in less than ten words: "I really love gardening because

OK, now it's time to find out the results!



Mostly (a)s

You sound like a young landscape architect in the making! It's the sight and 'feel' of a garden that really appeals to you. Your ideal outdoor space would be full of interesting shapes, vibrant colours and wonderful scents.

Mostly (b)s

You're a bit of a back-garden farmer. Nothing appeals to you about gardening quite so much as the chance to 'grow your own.' Your ideal garden is one which would give you plenty of opportunity to grow what you can eat.

Mostly (c)s

You're a born nature warden and from your point of view, a garden is all about the wildlife that lives in it, or pops in for a visit. Your ideal garden will be full of all sorts of wildlifefriendly plants that would allow the birds, bees and other wild friends a place to call home.



You can make an upcycled planter from practically any old household item. From upcycling gift baskets to re-using what would otherwise be garbage, you can find a host of containers just waiting to be upcycled by simply walking around your house.

'Upcycling' involves repurposing something so it has a greater value than it had originally. Many common and household items can be 'upcycled' for use in the garden, rather than be discarded at landfill or 'downcycled' into something of lower value.

The Benefits of Upcycling:

Saving material from landfil

Reducing what goes into landfill

Minimal use of natural resources.

Supporting local and rural industry

Reduced manufacturing costs

1. Upcycled Paint Cans

With some colorful paint, old paint cans make the ideal planters. Take your empty paint cans and adorn them with craft paint, creating whatever designs match your garden decor.





Old or new, colanders make ideal hanging planters since they come equipped with their own drainage holes. You can line the colander if you're concerned about some dirt spilling out, and you easily can tie some rope to the handles to hang your planter from the ceiling.



3. Upcycled Tires



Tires serve as great planters for vegetable gardens because they keep the soil warm and provide ample room for root growth. Sweet potatoes and peppers grow well in tires because they prefer warm soil

By creating a tire terrace garden use tires as décor for already potted plants. Mixing and matching colors between the pots and then tires will make an even more interesting effect. The tires encircle the pot creating a unique lawn decoration that can even deter garden pests such as insects and rabbits. A landfill can be transformed into a beautiful outdoor planter with nothing more than some paint or some rope. You can stack multiple tires to create elevated planters, use a single upcycled tire



4. Upcycled Rain Boots



Old boots are durable and ready to hold a pocket of posies. Give them new life and use a single boot, a pair or a whole row of multi-colored boots to create a memorable garden scape.

Rain boot planters are quite

Rain boot planters are quite simple to do. Once you have your boot, start by creating a few holes in the bottom of the boots for drainage, and adding a little gravel as the base.

Then fill your boots with soil and add a plant! Voila – you've got new, colorful flowerpots.

5. Shell Planters

Looking for a great idea for upcycling organic products? Make a tropical- or nature-themed hanging planter by upcycling empty coconut shells! Using the proper tools, you'll want to open up the top and drill holes to hang rope. You also can design a unique herb garden using emptied eggshells or beautiful seashells.



6. Upcycled Troll Dolls

Remember when troll dolls were all the rage?
Whether or not you can, you've probably seen these once-trendy dolls lining shelves at yard sale and flea markets. By removing the doll's hair and the top of it's rubber head, you can add soil and small plants. You also can upcycle the heads of other dolls made of similar materials.





Dragonflies have been around on Earth since before the dinosaurs.

Cucumber is a fruit and not a vegetable since it has seeds in the centre!

the first living creatures to be sent into space.

Butterflies and caterpillars use their feet to taste. Sunflowers move throughout the day in response to the movement of the sun from east to west.

The average strawberry contains 200 seeds. It is the only fruit that has seeds on the outside.

The fastestgrowing plant in the
world is the Burmese
bamboo. It can grow up
to 91 cm per day. That's
almost 4 cm an hour.
You could actually
watch it grow

The world's largest flower is the Rafflesia. It can grow to be 3.3 feet in diameter and can weigh up to 11 kg.

Some worms have ten hearts.

The typical mature tree can provide enough wood to make 170,100 pencils.

Caterpillars have 12 eyes.

Carrots were originally purple in colour.

The scientific name for spiders is Arachnid.

The Backyard Talks

What is a plant-based diet?

A plant-based diet is exactly what it sounds like. The diet consists primarily of food made of plants: fruits and vegetables in addition to nuts, seeds, whole grains, and legumes. A plant-based diet is not a vegetarian or vegan diet; you can eat poultry, beef, eggs, fish, and dairy products, however most of your nutrient intake is coming from plant-based food sources. There is no set ratio of plant to animal foods on a plant-based diet, but at least 2/3 of each plate of food (or meal) you eat is a good way to start. The emphasis should be on plants.



Why plant-based?

It supports your immune system. Plants have essential nutrients that you cannot get from other foods. The vitamins and minerals, phytochemicals and antioxidants in plants help keep your cells healthy and your body in balance so that your immune system can function at its best.

"Plants give your body what it needs to help fight off infection," says Andrea Murray, MD Anderson health education specialist. "A plant-based diet strengthens your immune system to protect you against germs and microorganisms.

The Backyard Talks

PLANT -BASED MEAT

Plant-based meat is used to describe food that is designed to mimic or imitate animal meat products. These products are healthy, vegetarian and tasty. Although products like seitan and tofu were used earlier to replace animal meat, today, newer products are available that mimic its appearance, taste, and texture. Plant- based meats are usually made of some combination of soy or pea protein, spices, vegetables, fruits and natural flavors. Ingredients may vary depending on the product. For example, tofu and tempeh are made from soybeans, Jackfruit, a fruit, which an alternative to pork.



The idea of plant-based foods started in 2018 when some of the world's top kitchens gave out vegan meals and saw a spike in sales that indicated demand. Fast forward to 2020, when the global crisis of Covid-19 pandemic and lockdowns made people prioritize health and well-being and reassess what they eat

and its impact on the planet. Says Simran Chopra, deep health coach and founder of Nourish with Sim, "2020 was the year many people discovered




plant-based products and when new products were added to menus and supermarkets--from burgers and bakeries to pizzas and pastries."

As a result of the health benefits of. we can also see a leading number of athletes and prominent personalities opting for plant-based diets to improve performance and longevity. Even celebrities have hopped on the bandwagon and can be seen endorsing vegan foods and diets. Virat Kohli and Anushka Sharma are the latest ones to join the brigade with their support of a plant-based meat start-up. After trying Beyond Meat's plant-based chicken strips, Mr. Gates invested in the company, declaring, "What I was experiencing was more than a clever meat substitute. It was a taste of the future of food." Mr. Brin also put his money where his mouth is, investing hundreds of thousands of dollars to create the first "clean meat" hamburger (clean meat production involves growing real meat in meat fermenters, bypassing the inefficiencies of cycling grains through animals). In just the past two years, four clean meat companies have been founded, and production costs have fallen by 98 percent.

Last year, at the Milken global summit, Mr. Schmidt declared that plant-based meat is one of six technological innovations that will improve life for humanity by at least ten-fol d in the fairly near future. Why? Because of the ability of plant-based meat to deliver high-quality protein to the developing world, while requiring far fewer resources and creating far less pollution than conventional meat.

Last year, Tyson Foods launched its first venture capital fund, and the fund's very first move was to co-invest with Mr. Gates in Beyond Meat. The meat giant sees the investment as a smart business move, because the plant-based meat market sector is about to explode.

The Backyard Talks



After all, for any movement to sustain and become mainstream, it needs to be cost-effective for the masses. To that effect, companies are carrying out experiments across product development, raw material procurement, production methods among other things to reduce input costs. And this is visible in the market with many startups offering their products at prices of corresponding animal-based food alternatives.

THE NEW FOOD FUTURE

Right now, plant-based meat represents about one-quarter of one percent of the meat market, but that is about to change, and smart investors like Bill Gates and Tyson Foods are getting in on the ground floor. Indeed, Lux Research predicts that by 2054, plant-based meat will command one-third of the global meat market.

There are multiple ways to help animals and create a more sustainable food supply.

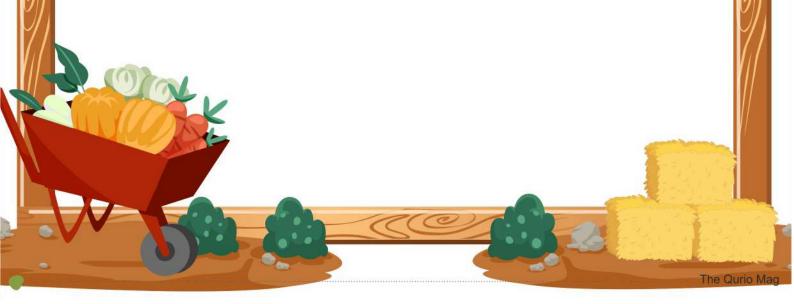


Talented entrepreneurs, food scientists and investors are coming together to create the new food future.

The increased demand for a plant-based diet is a direct result of growing consumer awareness about their eating habits. As plant-based foods have amino acids and are also rich in natural nutrients, fibre, polyunsaturated fatty acids, oligosaccharides and carbohydrates, they help keep a check on cardiovascular diseases, cholesterol, obesity, diabetes and other health issues.

As a result, the entire vegan ecosystem has made plant-based healthy food products not just more accessible but also more affordable than anyone could have imagined a few years ago. And with the growth trajectory that is set to drive the next big wave of FDI into India, we may well be looking at a vegan revolution that has arrived in full swing and is here to stay. Will you join the revolution?

-Shravni Pande



Compost @Home

Composting is nature's way of recycling. Compost can be used on top of your soil. Mixing compost into the soil gives the soil better structure, nutrients and helps it hold in moisture as well.

You will need

- an empty 2 litre bottle (make sure it is transparent)
- raw food scraps (vegetables/fruit peel, tea bags, coffee grounds, raw leftovers)
- soil, scissors and water spray bottle

Method

- 1) Remove the label and rinse your soda bottle.
- 2) Cut the top off the bottle (the end with the lid). (Take help of an adult)
- 3) Throw a handful of soil into the bottom of the bottle. Follow this with a handful of food scraps. Repeat this process until the bottle is full, finishing with a layer of soil.
- 4) Once your bottle is full, spray the bottle with water (it shouldn't be too wet, but should be damp).

- 5) Place your composter in a sunny spot. When the soil on top dries out, spray with water to maintain a constant level of moisture.
- 6) Watch and wait as your food scraps decompose and turn to soil. You will need some patience as the whole process will take about eight weeks.
- 7) Take photos of the bottle once a week so that you can compare changes that take place from week to week.



What can you Compost:

Browns - Leaves, pine needles, sawdust, wood chips, uncoated paper - source of carbon

Greens - Fresh grass clippings, vegetable scraps, weeds - source of nitrogen
Mixed Ingredients - Moss, coffee grounds, tea bags, flower

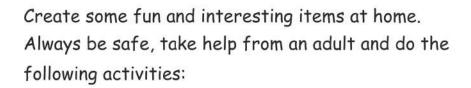


What you can't Compost:

Meat scraps, bones, dairy products, pet wastes

Seeds and tuberous plants, diseased plants, waste that attracts pests







Potpourri



YOU WILL NEED

Any type of flower petals, cloves, and orange peels and cinnamon sticks, decorative bowl, essential oils (optional)

HOW TO MAKE

- Put all the ingredients in a decorative bowl.
- Give it a good mix and can also add a few drops of essential oils (optional) to the mixer.
- The ingredients together will combine to create a great smelling and looking mixture to perfume your room.

Bath Salt



YOU WILL NEED

 $\frac{1}{2}$ cup epsom salt, $\frac{1}{2}$ cup sea salt (like the Pink Himalayan salt for the colour, but any sea salt will do), cup baking soda, red food colour (optional), rose petals, any essential oil (tea tree or rose), a mixing bowl, mason jar, whisker and a spoon

HOW TO MAKE

- Start by adding epsom salt, sea salt, and baking soda to a mixing bowl.
- Add 2-3 drops of red food colour (optional) and give it a good mix.
- Then add 5-6 drops of the essential oils and rose petals.
- Now whisk everything together using a whisker.
- Using a spoon pour the mixture into the mason jar.
- · Volia! Your salt bath is ready to use.
- You can add 1-2 spoons of the salt bath in the bucket of water and enjoy a calming bath.







Plantable Seed Paper

YOU WILL NEED

1 cup of tiny pieces of used paper, large bowl of warm water, blender, mixing bowl, flat tray, plastic wrap or butter paper, food colour (optional), rough cloth, any plant seeds (coriander, mustard, lemon, flowers and so on.)

HOW TO MAKE

- · Soak the paper pieces in the bowl of warm water overnight.
- Put the soaked paper into the blender and fill it half with fresh water.
- Blend until the mixture is pulpy.
- · Add food colour, if desired, and then transfer it to the mixing bowl.
- Squeeze the water from the pulp, and make sure there aren't any large chunks of paper in it.
- Next, add a handful of seeds to the paper pulp and mix the seeds into the pulp using your hands or a spoon.
- Place the plastic wrap or butter paper on the tray and pour the pulp. Try to spread the pulp fairly thin, as a thick layer will take longer to dry.
- Use a cloth to press as much water as possible from the pulp, and leave the pulp to dry for atleast 24 hours.
- · Decorate or write your message with markers on the unseeded side.
- You have created a seed paper and it is ready to be used or gifted to your relatives or friends.

TO PLANT THE PAPER


- · Lay it on the surface of the soil and sprinkle about one-quarter-inch thick layer of soil on top.
- · Water the soil lightly and keep the seeds wet until they sprout and have a few days to grow roots.

Through My Lens











Through My Lens









Careers

If you're fascinated by plants or insects, and want to pursue a career around them, the best thing to do is identify your particular interests and strengths. Working with plants or insects can be both creative and scientific. That way, you can choose the appropriate speciality or focus area for you.

If your answer is yes, there are many careers that you can opt to be a part of such as these: Horticulturist (Pomology, Olericulture, Viticulture, Floriculture & so on.)

Farmer

Plant Morphologist

Perfumer/Fragrance Chemist

Plant / Soil Scientist

Microbiologist

Landscaper

Forest Ranger

Plant Biologist

Ecologist

Botanist



Green Narratives

How do we celebrate Sawan in India

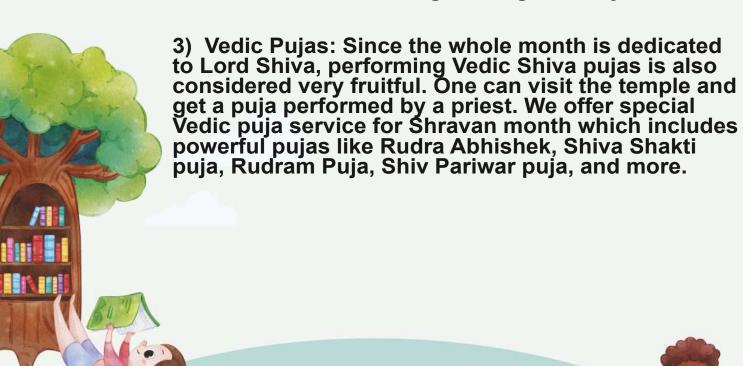
What is it?

Sawan is also known as 'Shrawan' in India. It is one of the holiest months of the year. It is the fifth month of Hindu calendar. Howerver, the date is differed as per the regions. In this month we worship the "Lord Shiva" along with his consort "Maa Parvati". Worshipping them in this month is believed to purify the mind, body and soul.

How do we celebrate it?

We celebrate it by fasting, Abhishek ritual and Vedic pujas.

- 1) Fasting: We conduct a day-long fast or a one-time meal fast. Many devotees conduct fast in this month especially on Mondays known as Shrawan Somwar, on Tuesdays known as Shrawan Mangalwar and on Saturday known as Shrawan Shaniwar.It is believed that doing this purifies our soul, mind and bring peace.
- 2) Abhishek ritual: This ritual is specially done during this month since it believed to easily appease Lord Shiva and attract His divine grace. Devotees perform Shivling Abhishek with water, Ganga water, milk, or/and Panchamrit made of curd, ghee, sugar, honey, and milk.



Green Narratives

Oh Beautiful Nature!
You nurtured us in well manner.

You are so rich, yet by people you get ditch.

You have so many things to gift, with which no one can compete.

We are your son and daughter, you are the cause of our sweet laughter.

You let us wander like uncaged birds, you are always ready to listen our words.

Every human, without you is failure, Oh Beautiful Nature, you are a life saviour

~ Ishita Deshmukh



Bites & More

Easy Monaco Spiders



Strawberry Ladybugs



Ingredients

Monaco biscuits Carrot/Cucumber/Tomato sticks Cream/Mayonnaise and Choco chip for eyes Peanut butter/Cheese spread to put in between two biscuits.

Ingredients

Strawberry Grapes Toothpicks Chocolate sauce



Healthy Fruit Bug



Banana Caterpillar Snack



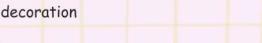
Ingredients

Toothpicks Any fruits/vegetables of your choice Chocolate sauce & Mint leaves for decoration

Ingredients

Banana

Fennel candy(saunf)/Gems/Rainbow sprinklers (Please Note: You can use different ingredients for decoration of your choice.)







Book Recommendations








PLANTTHE SEED

Popo


Plant the Tiny SeedBy Christie Matheson




How Do Monarch Butterflies Find Their Way Home? By Kip Almasy




In The Garden
By Emma Giuliani




Tap the Magic Tree By Christie Matheson




Monkey with a Tool Belt By Chris Monroe




A Child's Garden
By Michael Foreman



Top 10 Minibeasts By Jay Dale



Monkey with a Tool Belt By Chris Monroe



The Tiny Seed By Eric Carle

Local Nurseries

Pallawankur Nurseries



The Pallawankur nurseries, one of its kind in Marathwada, was started in 1978 by Suhas Vaidya and recently celebrated its 25th Anniversary, here in Aurangabad. Coming up with the concept of gardening showrooms in 1999, the nursery pioneered in sales of everything and anything possibly related to gardening. Hence it provides plants and tree saplings at its branches apart from the nursery itself. Improved by experimenting and customer feedback, it now stands as the one stop hub for setting up every garden and its gardening tools.

Although it is told that 'marathi manus' don't flourish in bussiness, Suhas Vaidya defied the saying by proving them with his innovative and highly successful establishment- The father, he went on to show passion throughout his academic years. The first signs of business bloomed when he took pocket money from his elder brothers and turned out a profit of 150 rupees of those days! The call of his passion came once again, urging Mr Suhas Vaidya to leave his electrical engineering and finally open a nursery as his independent business project. And with that, this foundation has taken wing and soared for 25 long years with more to come. Mr Suhas Vaidya believes in making his customers self-reliant by focusing his strategy on gardening awareness and tips rather than is overall sell.








Shree Sawta Rose Nursery

Having plants around can really uplift your mood. What's better is that you can contribute to the environment and reduce the harmful effects of pollution by bringing home a few plants. Even if you cannot grow an entire tree, a small plant in every home or garden can make such a difference. Every small step counts!

If you don't know where to begin, the first step is to look for Plant Nurseries. So come to Sawta Rose Nursery and take that step to go

green!










Sakla Landscaping

Established in year 1983, "Sakla Landscaping" is Service Provider of Horticulture Service, Landscaping Services etc. We are well-supported by our team of highly skilled professionals who possess rich industry experience in their respective domains of business operations. Their strong support makes us able to provide the utmost level of satisfaction to our clients.

Under the supervision of "Mr. Satish Kharat", we have garnered a reputed position in this highly competitive industry.

Started in 1983, the Twenty Six years journey of It has been a continuous process in the pursuit of quality and excellence, in the name of commitment and dedication. We are one of the pioneers in Nursery business: Related Activities in Aurangabad City. Our dynamic and energetic workforce takes extreme efforts to innovate the existing services as per the emerging needs of the clients. We employ the finest quality of raw material, purchased from the reputed names in the market.

With 2 units spread across 33 acres in Aurangabad District to satisfy the need and to provide better quality and services to our customers.









Nature Artwork











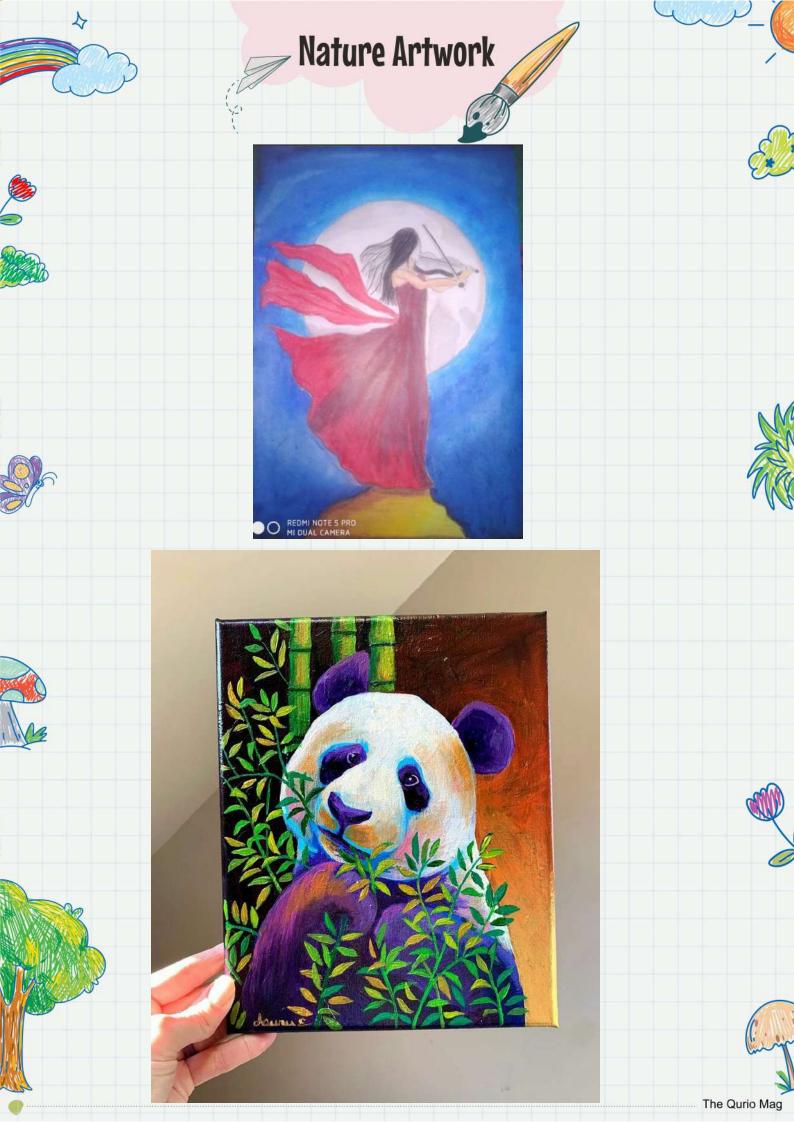












Brain Play






Spot The Difference

Can you identify 6 differences between the two pictures?







Word Search

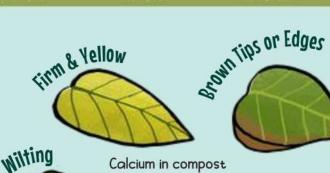
	`														
•	٧	E	A	Е	E	R	0	L	P	X	E	Е	Р	L	
	E	2	2	A	٢	7	L	A	۵	Y	В	C	G	2	
	7	I	Е	W	A	T	E	R	M	E	٦	0	2	I	
4	C	H	В	7	H	G	I	L	R	A	T	5	A	В	
	E	5	R	0	Ε	R	R	F	0	X	5	0	E	0	
	C	2	Е	R	0	A	Н	5	R	I	M	2	C	R	
	R	٥	>	I	2	A	5	0	١	5	۲	I	C	Е	
1	E	5	E	A	I	N	U	T	Ш	P	0	C	٥	E	
	E	I	>	R	R	Е	В	E	C	I	>	R	E	5	
4	K	У	5	I	A	D	L	A	٧	E	2	D	E	R	
	M	Е	C	C	R	Р	5	E	U	L	В	I	2	5	
-	D	R	I	В	G	N	I	M	M	J	I	5	5	X	-
	E	5	T	P	2	R	R	I	I	K	I	G	G	5	2
	M	Е	L	I	0	2	Е	S	S	٥	C	L	L	Е	



Solstice Hummingbird Daisy Honeysuckle Petunia Verbena Ladybug Hiking Blue Spruce Starlight
Serviceberry
Creek
Robin
Watermelon

Explore Lavender Sunshine Fox





Calcium in compost of lime-hating plants

Underwatering or waterlogging. Too much light, heat or dry air also possible



Dry air or contact bruising. Also possible watering issuescheck for other symptoms

What does the leaf say?



Crisp & brown = underwatering Soft & dark brown = overwatering



Over watering or cold draughts



Too little light, too much heat, underwatering

Shock from sudden temperature change or light intensity, or dryness at root



Dull & Lifeless

Too much light, dirty or dusty leaves



Too little heat, over watering or cold draughts



Sometimes due to movement or light shock













lokmat Times



Showcase at Podar Intl ICSE

Podar International School ICSE organised Podar Showcase in the school campus. About 105 students of Grade 1 and 2 participated in the event. The theme of the event included flowers, fruits and insects, cartoon characters, dancers and millennial fashion. Children dressed up according to their theme and had a ramp

walk. They got a chance to face the public with confidence. Chief guest for the event was Rachana Jagtap the Headmistress of Podar Jumbo Kids. Principal Dr Raghuveer Y V and Admin manager Manoj Anthony congratulated the class teachers and academic coordinator Manisha Gaware.

Aurangabad First Page No. 4 Sep 01, 2022 Powered by: erelego.com

lokmat Times

Investiture in Podar Intl School

As per the democratic system elections took place on the June 28 in Podar International School - ICSE - Aurangabad. An 'investiture ceremony' was arranged in school campus on June 29 to empower the office bearers as 'leadership team' members.

Parents, teachers and all the 4 house wise students namely Terra, Aqua, Ventus and Ignis groups with their lead mentors witnessed the oath taking ceremony of elected members, dressed up with school official badges and designation sashes.

Principal Dr Raghuveer Y V, administrative man-



ager Manoj Anthony, events coordinator Manisha Gaware were the hosts. Principal of PIS-CBSE-Aurangabad Ravinder Rana was the chief guest. Close to 1050 members of the school became a witness for this well executed first school programme.

Aurangabad First Page No. 6 Jul 01, 2022 Powered by: erelego.com















